PRADESH PUBLIC INTERNATIONAL SCHOOL OF SCIENCES BANI HAMIRPUR (H.P)

Summer Holidays Homework Session - 2023-24 Class - U.K.G



Summer Holidays Duration – 26ST June, 23till 29 July,23. School Reopen on – 31 JULY, 23 (Monday) Homework Submission Date –1 August, 23(Tuesday)

Dear Parents

Vacations are the most appropriate time for kids to refresh and rejuvenate themselves, to be creative, to learn new skills and performance more enthusiastically.

Children have ample energy which should be channelized in the right direction to get the best out of them. We have designed holiday homework, keeping this in mind. It will build their confidence and new skills.

Guidelines for Parents:

- 1. Holidays homework should be done by the child, under parental guidance.
- 2. The child should have a fixed time daily, for doing the assignments.
- 3. Nurture your child's interest be it art, music, dance or anything else.
- 4. Let him/her pursue a hobby of his /her own choice.
- 5. Please train your child to become independent in his daily chores.

Involve child at home in the following tasks -

- 1. Help to keep the house clean-clear toys, books or craft after they finish playing.
- 2. Help your mother to set and clear the dinning the table.
- 3. Remember to converse in English.
- 4. Be polite while speaking and talk softly.

To enhance children's creativity and innovation for the progressive learning. Help your child to do the following:

- •Morning Blessings: Help your child inculcate good habits like doing "Surya Pranam"& encourage him/her to greet all elders in the morning.
- •Fun in Knowing: Tell the child about your childhood, share incidents from the past and show him/her old family albums. This will strengthen the bond between you and your child.
- •Fun with Books: Read English and Hindi stories to your child with morals.
- •Fun with family: Make use of these holidays and spend quality time together as a family and make your child feel special.
- •Fun with Parents: Cook dinner together. Show your child how to measure 1 cup, 1/2, 1 teaspoon etc. Start naming the food groups, when you serve them.
- Go for shopping together. Tell your child about market and mall differences, about the things, items and material purchased from there.
- Let your child help in your household chores like cleanings, dusting and many more.
- Have walk together and talk to your child about what he/she likes and dislikes etc.
- •Help your child to memorize the home address and your phone numbers too.
- •Help your child in learning how to open and close his/her water bottle, lunch box, and school bag. HOLIDAYS.... FUN TIME...... PARTY TIME!!

Hindi work

स्वर

अ, आ, इ, ई, उ, ऊ, ऋ, ए, ऐ, ओ, औ, अं, अः

व्यंजन

क, ख, ग, घ, इ, च, छ, ज, झ, ञ, ट, ट, ड, ढ, ण, त, थ, द, ध, न, प, फ, ब, भ, म, य, र, ल, व, श, ष, स, ह, क्ष, त्र, ज्ञ

TheSimpleHelp.com

दो और तीन वर्णों वाले शब्द पढ़ो और समझो :-) -



À अब बोल कर पढ़िए हल थल कल जल चल टब कब अब तब जब धन बन खट रट तट

अक्षर जोड़ कर शब्द बनाओ -

नाम:

तिथिः____

बिना मात्रा के शब्द

२ अक्षर वाले रिक्त स्थान भरें
























		1
07	-01	
છ		
	B	

eduaakar.blogspot.com

चित्र को देखकर वाक्य पूरा करो :-
1. ा रामचला
2 बद कर
3. मदन पर मत चाला ।
4. 🔌 भगत कर
5. भगत कोदो
शब्द लिखो:-
1. नल -
1. 101 -
2. नहर -
3. मगर -
4. टहल -

Mathematics


Count backwards from 20. Trace and fill in the missing numbers.



Draw a circle around each total

1	2	3	4
1	2	3	4
1	2	3	4
1	2	3	4
1	2	3	4

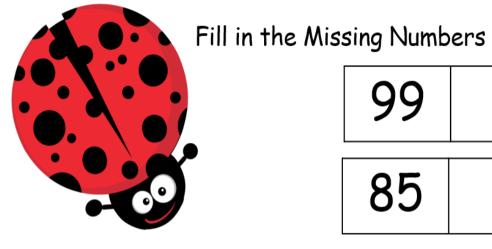
What comes after -



What come Before

Fill in the missing numbers -

17	14 16	10
9 11	18 20	13
19	5	18
8 10	15	10 12
16	12 14	7 9
17 19	13	19
15 17	6	16 18



	•			
		99	101	
		85	87	
81	83	92	94	
96	98	95	97	
84	86	80	82	
93	95	86	88	
89	91	91	93	
82	84	87	89	
94	96	98	100	

English work

1. write cursive alphab

ABCDEFGHIJK LMNOPQRSTU UWXYZ

abade fghij klmnopgrst uvwxyz

Phonic English words sound in Hindi

A - ऐ - APPLE N - न - Nest

B - ब - Bat O - ओ - Owl

C - क - Cat Parrot

D - ड - Dog Q - क्व - Queen

E - ए - Egg R - र - Rat

F - फ - Fan S - स - Sun

G - ग - Goat T - ट - Tent

🕇 - ह - Hen 🖊 - अ - Umbrella

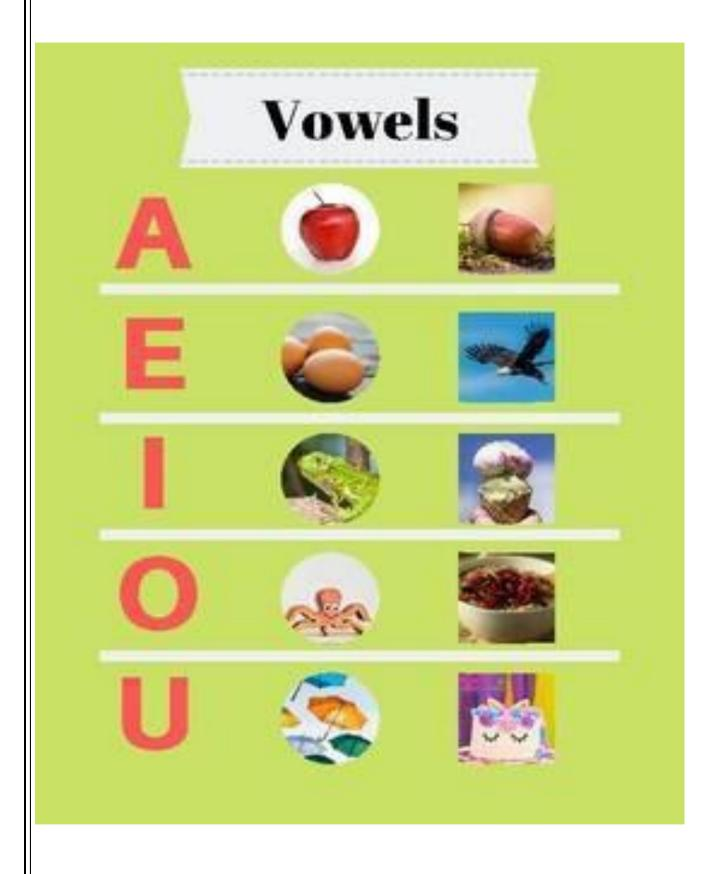
- इ - Ice, Ink V - व - Van

J - ज - Jug W - वाँ - Web


K - क - Kangroo X - क्स - Box

M - म - Mango Z - ज - Zoo

Vowel Sound :- a, e, i, o, u



write the words and colour the picture -write on notebook








Baliveworksheets

E.V.S WORK

Make a Scrap Book of Body Parts





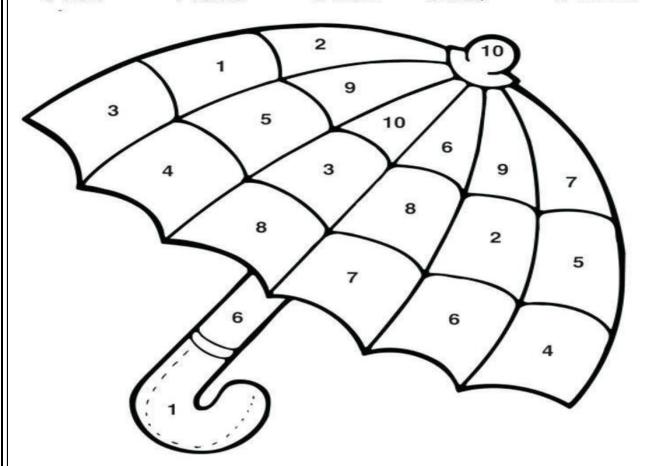
(a) dreamstime.com

ID 157365703 © Colorfuelstudio

FUN WITH COLOUR

Colour the image according to given codes:--

1 RED 2 YELLOW 3 BLUE 4 GREEN 5 BROWN 6 PİNK 7 PURPLE 8 BLACK 9 GRAY 10 ORANGE



Activites:-

- Tell about your village by making a video.
- Tell about the people of your house by making a video.



s.no	Date	Work
		English
1	26june to 1 july	Aa to Zz in cursive (daily one page)
	2 july to 10 july	Alphabet sound (write and learn daily)
	11july to 20 july	Vowel a sound words at family words
	20july to 28 july	An family words
2		Maths
	26 june to 1 july	1 to 100 counting
	2 july to 8 july	101 to 200 counting(missing number)
	9 july to 15july	Backward counting 100 to 1
	16july to 22 july	After before between number(any 10)
	22 to 28 july	Greater then less then equal to (any 10)
3		Hindi
	26june to 1 july	अ से ज्ञ तक लिखो (रोज एक पेज)
	2 july to 15 july	दो वर्णी बाले शब्द लिखो और बोलो
	16july to 22july	तीन वर्णो बाले शब्द लिखो और बोलो
	23 july to 28 july	चार वर्णी बाले शब्द लिखो और बोलो

	Activities				
	English				
s.no	Date	_	ACTIVIES		
1	27 June to 1july 2023	Aa to Zz in cursive (daily one page)	1.Prepare list of different kind of fruits and vegetables starting with alphabets A and B for example and		
			2. Share a video on family tree mentioning members and their relations with each other.		
	2 July to 10 July	Alphabet sound (write and learn daily)	1.Share a video on alphabets sound2. See the things around you make a video of its sound .3. Share a video on action words like run, walk ,read ,cry, sit ,stand ,clap write ect.		
	11july to 20 July	Vowel a sound words at	1.Share a video on vowel sound and tell the sound by looking at the things around you		
	July	family words	2.recognize the different words of the –at family words and send the video		
			3. Make a chart and speak them by making a video		
	20july to 28 July	An family words	3.recognise the different words of the –an family send video.2. Make a chart and speak them by making a video		
			3. what do you do in your house.		
		I	Math's		
	26 June t1July	1 to 100 counting	1.Count the things in your house make a totaling video		
	2 July to8July	101to200counting(missing number)	1.collect objects of different shapes in the house and tell about them by making a video		
	9 July to 15july	Backward counting100to1	Complete worksheet of backwards counting		
	16july to 22 July	After before between number(any 10)	Put some things together in a line then seen who is in between after and before in each things and share a video. for example		
	22 to 28 July	Greater then less then equal to (any 10)	1.Put some things together and put them in different numbers and tell them greater less and equal		
3			Hindi		
3	26 June to 1 Ju	lv	1. अ से ढ तक सभी वर्णों के पांच पांच शब्द चित्र सहित बनाओ		
	26 June to 1 July अ से ज्ञ तक लिखो (रोज एक पेज)		2.अपने घर की वीडियो बनाओ और आपके घर में कितने कमरे है और क्या क्या चीज़े है वीडियो बनाकर भेजे		
	2 July to 15 July	दो वर्णी बाले शब्द लिखो और बोलो	अपने आस पास देखकर दो वर्णी वाले कोई पांच शब्द बनाओ और बोलकर वीडियो भेजे 2.अपने गांव की वीडियो बनाओ और बताओ की आपके गांव का क्या नाम है और आपके गांव में क्या क्या है		
	16 July to 22 July	तीन वर्णो बाले शब्द लिखो और बोलो	1.अपने आस पास देखकर तीन वर्णी वाले कोई पांच शब्द बनाओ और बोलकर वीडियो भेजें 2.गायत्री मन्त्र उच्चारण करके वीडियो बनाकर भेजें		
	23 July to 28 July	चार वर्णी बाले शब्द लिखो और बोलो	1.अपने आस पास देखकर चार वर्णी वाले कोई पांच शब्द बनाओ और बोलकर वीडियो भेजे 2 .छुटियों में आप कहाँ गए और अपने क्या क्या देखा उसके बारे		
			में बताओ		